

MANUFACTURER: PFLEIDERER MATERIAL: PRIMEBOARD

PFLEIDERER PRIMEBOARD XTREME MATT **(XT)** XTREME HIGH GLOSS **(XG)**

> Ledermann GmbH & Co. KG Willi-Ledermann-Straße 1 72160 Horb am Neckar / Deutschland

LEUCO

T +49 (0)7451/930 F +49 (0)7451/93270

info@leuco.com www.leuco.com

Stand 01/2018



PROCESSING INSTRUCTIONS



PFLEIDERER PRIMEBOARD XTREME MATT (XT) & XTREME HIGH GLOSS (XG)

TABLE OF CONTENTS

| | Page |
|---|------|
| 1. General information | 3 |
| 2. Panel trimming with circular saw blades | |
| 2.1 Trimming cut of PrimeBoard XTreme Matt (XT) with circular saw blades | |
| 2.1.1 Trimming cut of PrimeBoard XTreme High Gloss (XG) with circular saw blades | |
| 2.2 Formatting of PrimeBoard XTreme Matt (XT) | 4 |
| 2.2.1 Formatting of PrimeBoard XTreme High Gloss (XG) | 4 |
| 2.3 Panel sizing of PrimeBoard XTreme Matt (XT) and PrimeBoard XTreme High Gloss (XG) | 4 |
| 2.4 Through-feed machines: hoggers for PrimeBoard XTreme Matt (XT) | 4 |
| 2.4.1 Through-feed machines: hoggers for PrimeBoard XTreme High Gloss (XG) | 4 |
| 3. Milling / edging | 5 |
| 3.1 Milling / edging of PrimeBoard XTreme Matt (XT) | 5 |
| 3.2 Milling / edging of PrimeBoard XTreme High Gloss (XG) | 5 |
| 4. Machining on stationary CNC machines | 5 |
| 4.1. Machining of PrimeBoard XTreme Matt (XT) on stationary CNC machines | 5 |
| 4.2. Machining of PrimeBoard XTreme High Gloss (XG) on stationary CNC machines | 5 |
| 5. Drilling | 5 |
| 6. LEUCO tools for machining of PrimeBoard XTreme Matt (XT) & XTreme High Gloss (XG) | 6 |
| 6.1 Circular saw blades for panel sizing saws | 6 |
| 6.2 Circular saw blades for sizing saws | 6 |
| 6.3 Hoggers | 6 |
| 6.4 Jointing cutters | 6 |
| 6.5 CNC shank-type cutters | |
| 6.6 Through-hole drill bits, dowel drill bits, drill pins and cylinder boring bits | 7 |

"PFLEIDERER PRIMEBOARD FOR PREMIUM LOOKS IN HIGH GLOSS AND MATT FINISH"

PRIMEBOARD XTREME MATT (XT) & XTREME HIGH GLOSS (XG)





PRODUCT DESCRIPTION FOR PRIMEBOARD XTREME MATT (XT) & XTREME HIGH GLOSS (XG)

Pfleiderer PrimeBoard is a decorative wood-based material with an innovative high-quality multi-layer coating consisting of a PUR HotCoating functional layer and UV-curing acrylic lacquers.

PROCESSING INSTRUCTIONS FOR PRIMEBOARD XTREME MATT (XT) & XTREME HIGH GLOSS (XG)

The following machining information is based on a wide range of test series conducted by LEUCO Ledermann GmbH & Co. KG, with the best machining results in each case.

FORMULAS

Cutting speed – vc

I Unit: m/s

- I Data required: diameter = D [mm]; tool speed = n [rpm]
- I Calculation: vc = (D * π * n)/(60 * 1000)

Tooth feed – fz I Unit: mm I Required data: feed speed = vf [m/min];

- tool speed = n [rpm]; no. of teeth = z
- I Calculation: fz = (vf * 1000)/(n*z)

Feed speed - vf I Unit: m/min I Required data: tooth feed = fz [mm]; tool speed = n [rpm]; number of teeth = z I Calculation: vf = (fz * n * z)/1000

1. GENERAL INFORMATION

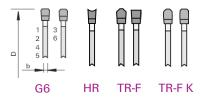
Noble but robust: Pfleiderer's PrimeBoard is a wood-based panel that combines an attractive lacquer look with optimal machining capabilities and high strength. Whether PrimeBoard XTreme Matt or PrimeBoard XTreme High Gloss: An innovative multi-layer coating technology ensures high color stability and excellent material properties for easy machining. An optimal color match makes Pfleiderer PrimeBoard versatile and flexible to use and combine.

2. TRIMMING CUT / SIZING CUTS

2.1. Trimming cut of PrimeBoard XTreme Matt (XT) with circular saw blades

Various factors are responsible for a good cutting result:

Decorative side up, correct saw blade projection, feed speed, tooth configuration, tooth partition,RPM and cutting speed. Depending on the volume to be cut, carbide-tipped (HW) or diamondtipped (DP) circular saw blades are used. **Recommended tooth configurations:**



2.1.1. Trimming cut of PrimeBoard XTreme High Gloss (XG) with circular saw blades

Various factors are responsible for a good cutting result:

Decorative side up, correct saw blade projection, feed speed, tooth configuration, tooth partition, RPM and cutting speed. Depending on the volume to be cut, carbide-tipped (HW) or diamond-tipped (DP) circular saw blades are used. **Recommended tooth configurations:**







2.2. Formatting of PrimeBoard XTreme Matt (XT)

HW saw blades with a TR-F tooth configuration are particularly well suited for formatting of relatively small quantities. Very good trimming results can also be achieved with the LEUCO nn-System DP flex sizing saw blades with HR tooth configuration.

2.2.1. Formatting of PrimeBoard XTreme High Gloss (XG)

HW saw blades with a TR-F-F DU and TR-F tooth configuration are particularly well suited for formatting of relatively small quantities. Very good trimming results can also be achieved with the LEUCO nn-System DP flex sizing saw blades with HR tooth configuration.

2.3. Panel sizing of PrimeBoard XTreme Matt (XT) and PrimeBoard XTreme High Gloss (XG)

Very good cutting results can be achieved on panel sizing machines with the new circular panel sizing saw blades of the "Q-Cut" range (Q-Cut K). Good results can also be obtained with circular panel sizing saw blades of the "Q-Cut G6" range. The recommended feed per tooth (fz) is between 0.07 – 0.08 mm. The maximum feed per tooth is fz = 0.096 mm and should not be exceeded. Here again, tooth engagement occurs on the good side of the panel. Good edges on both sides can only be achieved using a suitable scorer. Very good cutting results are achieved with a suitable saw blade projection. This depends on the diameter.



Circular saw blade diameter

D = 250 mm D = 300 mm D = 350 mm D = 400 mm D = 450 mm

Saw blade projection

approx. 15 - 20 mm approx. 15 - 25 mm approx. 18 - 28 mm approx. 25 - 30 mm approx. 25 - 33 mm The recommended cutting speed is 60 - 90 m/sec. The upper value should be selected in the case of DP-tipped circular saw blades. Try to aim for a feed per tooth of 0.07 - 0.08 mm.

Please refer to our YouTube channel for more information about the optimum saw blade projection. >>> Scan QR code and watch video on YouTube. Alternatively, go to **www.youtube.com/leucotooling** <<<

2.4. Through-feed machines: hoggers for PrimeBoard XTreme Matt (XT)

Good results can be achieved in the double hogging process when sizing with hogger tools on throughfeed machines. Hoggers with low cutting pressure are recommended here, e.g. the LEUCO "Powertec III LowNoise" hogger or the "PowerTec III" standard hogger. The following application parameters have been used for testing the hoggers:

| Rotation speed | n = 6.000/min. |
|----------------|----------------|
| Removal | a = 3 mm |
| Feed | vf = 30 m/s |



2.4.1. Through-feed machines: hoggers for PrimeBoard XTreme High Gloss (XG)

The panel material has proved to be difficult for machining using hoggers on through-feed machines. The best result in a double hogging procedure was achieved with the PowerTec III LowNoise hogger line. All the other hogger types produced visibly lower cutting quality and are therefore not recommended for machining. An example of the LEUCO "PowerTec III LowNoise" hogger is ID 185618/185619 – for a 45 m/min feed. The number of hogger teeth should be matched to the respective machining feed.

PowerTec III LowNoise



3. MILLING / EDGING

3.1. Milling / edging of PrimeBoard XTreme Matt (XT)

Only tools with a shear angle greater than 43° are recommended for edge jointing. The best results were achieved with a 48° jointing cutter. Good cutting results are also possible with 70° tools. Tools with DP blades should be used for milling work. Jointing in two stages is recommended if a double jointing aggregate is available. A maximum feed per tooth (fz) of 0.92 mm is recommended for PrimeBoard Matt. This value was used for tool testing.

3.2. Milling / edging of PrimeBoard XTreme High Gloss (XG)

Tools with DP blades should be used for milling work. Tools with different shear angles have been tested. Machining turned out to be quite challenging. With all 3 jointing cutter types, the upper panel side presented small fissures in the final result. The best result was achieved with a shear angle of 48°. A reduction of the tooth feed (fz) had only a marginal effect on the machining result.



p-System jointing cutters



DIAREX airFace jointing cutters



SmartJointer airFace



DIAREX airFace jointing cutters

4. MACHINING ON STATIONARY CNC MACHINES

4.1. Machining of PrimeBoard XTreme Matt (XT) on stationary CNC machines

Diamond-tipped shank-type cutters with a shear angle should be used for milling work. Shear angle in this case min. 25°. Tools with greater shear angles are more advantageous.In the ideal case, the recommended feed per tooth (fz) should be around 0.2 mm; however, it should not exceed a value of 0.4 mm. **Example**:

| | Z=2 (feed) | Z=3 (feed) |
|--------------|--------------|---------------|
| 18.000 U/min | 7 – 10 m/min | 10 – 18 m/min |
| 24.000 U/min | 10 –14 m/min | 15 – 22 m/min |

4.2. Machining of PrimeBoard XTreme High Gloss (XG) on stationary CNC machines

Tools without a shear angle do not work. Diamondtipped shank-type cutters with an alternating shear angle should therefore be used for milling work. Shear angle range in this case between 25° and 48° max. The recommended feed per tooth (fz) is in the range from 0.2 – 0.27 mm. **Example**:

| | Z=2 (feed) | Z=3 (feed) |
|--------------|--------------|---------------|
| 18.000 U/min | 7 – 10 m/min | 10 – 15 m/min |
| 24.000 U/min | 9 – 13 m/min | 14 – 20 m/min |

5. DRILLING OF PRIMEBOARD XTREME MATT (XT) & XTREME HIGH GLOSS (XG)

Dowel holes and through holes can be made with commonly available HW drill bits. Better results and higher drilling speeds are usually achieved by using VHW dowel drill bits and through-hole drill bits on account of their higher rigidity. Using drill bits with special geometries to reduce cutting pressure is even more advantageous in terms of quality and longer tool life. This also applies to cylinder boring bits for hinge holes. VHW drill pins of Ø5 mm are also very well suited to produce grid-pattern holes.



"Mosquito" through-hole drill bits



"Mosquito" HW dowel drill bits

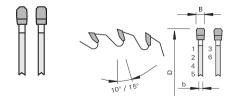




6. LEUCO TOOLS FOR MACHINING OF PRIMEBOARD XTREME MATT (XT) & XTREME HIGH GLOSS (XG)

6.1. Circular saw blades for panel sizing saws

| Dimensions | Designation | Z | Tooth shape | Cutting material | Projection | XT/XG | Ident-No. |
|--------------------|-------------|----|-------------|------------------|---------------|-------|-----------|
| Ø 380 x 4,0 x Ø 60 | Q-Cut K | 72 | TR-F K | HL Board 04 plus | approx. 20 mm | XT/XG | 192976 |
| Ø 450 x 4,8 x Ø 60 | Q-Cut G6 | 72 | G6 | HL Board 04 plus | approx. 20 mm | XT/XG | 192883 |
| | | | | | | | |



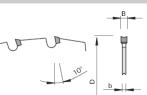
I Additional saws with different diameters, cutting widths, bores and numbers of teeth available upon request.

I Number of teeth and feed speed depend on cutting height and application for single panels or stack cuts.

6.2. Circular saw blades for sizing saws

| Dimensions | Designation | Z | Tooth shape | Cutting material | Projection | XT/XG | Ident-No. |
|--------------------|-------------------|----|-------------|------------------|---------------|-------|-----------|
| Ø 250 x 3,2 x Ø 30 | LowNoise | 80 | TR-F-FA | HL Board 04 plus | approx. 20 mm | XG | 192786 |
| Ø 303 x 3,2 x Ø 30 | LowNoise | 60 | TR-F-F DU | HL Board 03 | approx. 20 mm | XT/XG | 189842 |
| Ø 303 x 2,5 x Ø 30 | nn-System DP flex | 60 | HR | DP | approx. 20 mm | XT | 192444 |
| | | | | | | | |



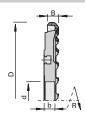


Additional saws with different diameters, cutting widths, bores and numbers of teeth available upon request.

I Number of teeth and feed speed depend on cutting height and application for single panels or stack cuts.

6.3. Hoggers

| Dimensions | Designation | Z | Tooth shape | XT/XG | Ident-No. (L) | Ident-No. (R) |
|---------------------|-----------------------|---------|-------------|-------|---------------|---------------|
| Ø 250 x 14,5 x Ø 60 | PowerTec III | 20+10+5 | DP | XT | 183453 | 183452 |
| Ø 250 x 14,5 x Ø 60 | PowerTec III LowNoise | 20+20+5 | DP | XT/XG | 185619 | 185618 |

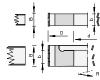


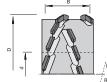
I Additional PowerTec hoggers with other dimensions available upon request.

PowerTec III LowNoise

6.4. Jointing cutters

| Dimensions | Designation | Z | Shear<) | Tooth shape | L/R | XT/XG | Ident-No. |
|---------------------|---------------------------------|-----|---------|-------------|-----|-------|-----------|
| Ø 125 x 42,8 x Ø 30 | DIAREX airFace jointing cutters | 3+3 | 48° | DP | L/R | XT/XG | 186323 |
| Ø 125 x 47,8 x Ø 30 | p-System jointing cutters | 3+3 | 70° | DP | L/R | XT | 184071 |





I Additional jointing cutters with different diameters, cutting widths, bores, and numbers of teeth **available upon request**.

DIAREX airFace

p-System jointing cutters

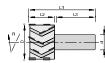




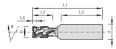
Ŋ 8 **→** ← 21

6.5. CNC shank-type cutters

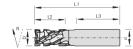
| Dimensions | Designation | Z | Cutting material | L/R | XT/XG | Ident-No. |
|------------------|---|-------|------------------|-----|-------|-----------|
| Ø 12 x 22 x Ø 16 | DP nesting cutter, negative | 2+2 | DP | R | XT/XG | 186113 |
| Ø 12 x 22 x Ø 16 | DP nesting cutter, positive | 3+3 | DP | R | XT/XG | 185514 |
| Ø 12 x 23 x Ø 16 | DP nesting cutter, negative | 3+3 | DP | R | XT/XG | 185518 |
| Ø 20 x 38 x Ø 20 | DIAREX DP high-performance cutter | 2+2 | DP | R | XT/XG | 186153 |
| Ø 18 x 28 x Ø 25 | DP high-performance cutter, negative | 3+3 | DP | R | XT/XG | 186118 |
| Ø 25 x 52 x Ø 25 | CM/DP high-performance cutter, positive | 3+3 | DP | R | XT/XG | 186133 |
| Ø 48 x 22 x Ø 25 | DP high-performance trimming cutter | 4+2+4 | DP | R | XT/XG | 186140 |



trimming cutter



DP high-performance DP nesting cutter, negative / positive



DIAREX DP high-performance cutter

CM DP high-performance cutter, positive

I Additional shank-type cutters with different diameters (Ø) and cutting lengths (L2) available on request.

| 0.0. Through hole unit | bito, dower arm bito, arm pino and cym | luci bornig bits | | | |
|------------------------|--|------------------|-------|---------------|---------------|
| Dimensions | Designation | Cutting material | XT/XG | Ident-No. (L) | Ident-No. (R) |
| Ø 5 L1=70 Ø 10 | Standard through-hole drill bit | HW | XT/XG | 176505 | 176504 |
| Ø 8 L1=70 Ø 10 | Standard through-hole drill bit | HW | XT/XG | 176507 | 176506 |
| Ø 5 L1=70 Ø 10 | Mosquito through-hole drill bit | VHW | XT/XG | 183153 | 183152 |
| Ø 8 L1=70 Ø 10 | Mosquito through-hole drill bit | VHW | XT/XG | 183157 | 183156 |
| Ø 5 L1=70 Ø 10 | topline through-hole drill bit | VHW | XT/XG | 185742 | 185741 |
| Ø 8 L1=70 Ø 10 | topline through-hole drill bit | VHW | XT/XG | 185744 | 185743 |
| | | | | | |
| Dimensions | Designation | Cutting material | XT/XG | Ident-No. (L) | Ident-No. (R) |
| Ø 5 L1=70 Ø 10 | VHW high-performance drill bit | VHW | XG | 185772 | 185771 |
| Ø 8 L1=70 Ø 10 | VHW high-performance drill bit | VHW | XG | 185776 | 185775 |
| Ø 5 L1=70 Ø 10 | Mosquito dowel drill bit | VHW | XT/XG | 182390 | 182391 |
| Ø 8 L1=70 Ø 10 | Mosquito dowel drill bit | VHW | XT/XG | 183151 | 183150 |
| Ø 5 L1=70 Ø 10 | topline dowel drill bit | VHW | XT/XG | 185760 | 185759 |
| Ø 8 L1=70 Ø 10 | topline dowel drill bit | VHW | XT/XG | 185764 | 185763 |
| | | | | | |
| Dimensions | Designation | Cutting material | XT/XG | Ident-No. (L) | Ident-No. (R) |
| Ø 2,5 L1=57,5 Ø 10 | Standard drill pins | VHW | XT/XG | 183061 | 183061 |
| Ø 3 L1=57,5 Ø 10 | Standard drill pins | VHW | XT/XG | 183062 | 183062 |
| | | | | | |
| Dimensions | Designation | Cutting material | XT/XG | Ident-No. (L) | Ident-No. (R) |
| Ø 15 L1=70 Ø 10 | Standard cylinder boring bit | HW | XT/XG | 178978 | 172250 |
| Ø 35 L1=70 Ø 10 | Standard cylinder boring bit | HW | XT/XG | 178982 | 172254 |
| Ø 15 L1=70 Ø 10 | "Light" cylinder boring bits | HW | XT/XG | 184685 | 184684 |
| Ø 35 L1=70 Ø 10 | "Light" cylinder boring bits | HW | XT/XG | 184689 | 184688 |
| | | | | | |

6.6. Through-hole drill bits, dowel drill bits, drill pins and cylinder boring bits

I Additional drill bits with other dimensions, cutting lengths and shank dimensions available upon request.





→ Couldn't find the tool type or tool dimensions you want? Please contact LEUCO Sales.

T +49 (0)7451/93-0 F +49 (0)7451/93-270

info@leuco.com

TIP - LEUCO ONLINE CATALOG

You can find the LEUCO tool recommendations for machining Pfleiderer PrimeBoard XTreme Matt (XT) and XTreme High Gloss (XG) panels in the LEUCO online catalog.



Alternatively: Scan the QR-Code and learn about the LEUCO stock program.



- 1 www.leuco.com/products
- **2** Click "tool" filter
- 3 "special manufacturer materials"
- **4** Pfleiderer

5 PrimeBoard XTreme Matt (XT) and XTreme High Gloss (XG)

→ Select saw blades, hoggers, cutters, drill bits



Ledermann GmbH & Co. KG Willi-Ledermann-Straße 1 72160 Horb am Neckar / Deutschland

T +49 (0) 74 51/93 0 F +49 (0) 74 51/93 270

info@leuco.com www.leuco.com